
STARCRAFT | Allstar XL F650






SAFETY. PERFORMANCE. DURABILITY.

The XL F650, one of Starcraft's largest shuttle buses, features straight sidewalls, a wide aisle, and flexible seating, including wheelchair accessibility. It offers ample luggage storage, a spacious driver area, and a durable steel frame for comfort and safety.

PASSENGERS BUS LENGTH BUS CHASSIS WHEELCHAIR



28 passenger + 2 wheelchair w/flip & foldaway seats + driver



29 passenger w/rear luggage + driver





36 passenger + 2 wheelchair w/flip & foldaway seats + driver





37 passenger + driver






39 passenger w/rear luggage + driver







45 passenger + driver





Length
Wheelbase
Chassis
Engine
GVWR
Passenger Capacity*
Overall Width
Overall Height
Interior Width
Interior Height
Ground to Int. Floor
Ground to 1st Step
Step Riser
Step Tread
Step Width
Entry Door Clear Opening w/One Grab Rail
Entry Door Clear Opening w/Two Grab Rails

32'
230"
Ford F650
7.3L Gas/6.7L Diesel
25,999 lb.
33
96"/102"
126"
93"/98"
80"
42.5"
14"
9.5"
9.38"
35.75"
31"
30"

36'
260"
Ford F650
7.3L Gas/6.7L Diesel
25,999 lb.
39
96"/102"
126"
93"/98"
80"
42.5"
14"
9.5"
9.38"
35.75"
31"
30"

40'
291"
Ford F650
7.3L Gas/6.7L Diesel
25,999 lb.
45
96"/102"
126"
93"/98"
80"
42.5"
14"
9.5"
9.38"
35.75"
31"
30"

^{*}All passenger capacities are references and subject to final weight analysis









Standard Exterior Feature Highlights

- 96" wide exterior body
- Fully welded steel cage construction meeting all applicable FMVSS requirements
- "Starview" drivers visibility window in front of entry door
- Electric actuated passenger entry door with full length glass
- 36" wide x 36" high upper double T-Slider tempered safety glass windows with climate control tint
- Black powder coated steel rear bumper
- Rear mud flaps
- Pre-painted white aluminum side walls and skirts
- Fiberglass front and rear caps
- One-piece seamless FRP (fiberglass reinforced plastic) roof
- Breakaway rearview mirrors with convex
- Sealed LED stop, tail, and turn signal lights with LED reverse lights
- LED front and rear marker lights
- Exterior graphics package available in three colors (blue, green or burgundy)

Standard Interior Feature Highlights

- Flat floor (no wheel wells) with 80" interior floor to ceiling height
- Floor and wall seat track for flexible seating
- Black slip resistant floor covering
- White step nosing at passenger entry door
- 5/8" exterior grade plywood flooring
- Ceiling and rear wall fabric for sound abatement
- FRP (fiberglass reinforced plastic) sidewalls for ease of cleaning
- White step nosing
- 1.25" left hand vertical passenger assist rail at entry door
- Intermotive FlexTech Electrical System
- LED entry door step well lights
- LED driver and passenger area lighting

Popular Option Highlights

- 102" Wide exterior body
- Stainless steel wheel inserts
- Luggage storage areas (overhead luggage racks with reading lights, interior luggage racks, rear luggage area, skirt mounted storage pods)
- Rear emergency door with window(s)
- Passenger area rear heat and air conditioning
- Passenger grab rails
- Padded vinyl or cloth walls and ceiling
- Audio and video systems
- Mid back or high back seating



Learn more at forestriverbus.com/ Starcraft/ Allstar-XL-F650

© 2025 Forest River Bus, LLC. All information contained on this website is believed to be accurate at the time of publication. However, during the model year, it may be necessary to make revisions, and Forest River Bus reserves the right to make changes without notice, including prices, colors, materials, equipment, and specifications, as well as the addition of new models and the discontinuance of models shown on this website. Therefore, please consult with your Forest River Bus dealer and confirm the existence of any material, design, or specifications before your purchase.